

# NATIONAL HEALTH MISSION

# FACT SHEET

**MARCH 2022** 

## MATERNAL HEALTH FACT SHEET MARCH-22

1. Trimester Wise Pregnant Woman registration (APRIL-21 to MAR-22)

District	Registered	I Trimeste	r
	Count	Count	%
KERALA	449771	389014	86
Alappuzha	20960	18158	87
Ernakulam	32621	26542	81
Idukki	12484	10888	87
Kannur	36001	30001	83
Kasaragod	24171	21302	88
Kollam	29000	25356	87
Kottayam	17991	14549	81
Kozhikode	44120	39083	89
Malappuram	96412	86114	89
Palakkad	40610	35273	87
Pathnamthitta	10655	8501	80
Thiruvananthapuram	34892	30231	87
Thrissur	37053	31057	84
Wayanad	12801	11959	93

4. I st Trimester Wise Pregnant Woman registration - HMIS Portal



5. % of C -Section performed out of total institution delivery



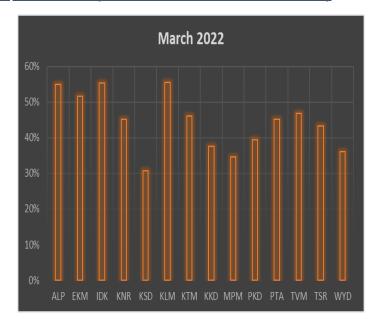
2. Trimester Wise Pregnant Woman registration (MAR-22)

District	Registered	I Trin	nester
	Count	Count	%
KERALA	37276	32176	86
Alappuzha	1753	1526	87
Ernakulam	2814	2251	80
Idukki	903	773	86
Kannur	2955	2477	84
Kasaragod	1990	1778	89
Kollam	2420	2081	86
Kottayam	1458	1165	80
Kozhikode	3618	3210	89
Malappuram	7630	6888	90
Palakkad	3490	3040	87
Pathnamthitta	888	708	80
Thiruvananthapuram	3002	2546	85
Thrissur	3278	2725	83
Wayanad	1077	1008	94

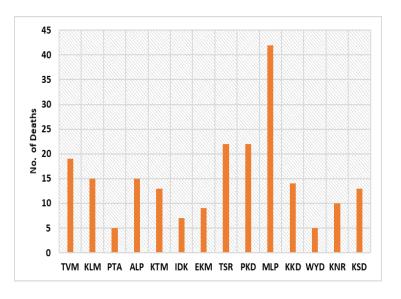
5.1 st Trimester Wise Pregnant Woman registration- HMIS Portal

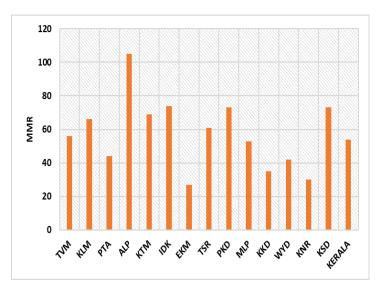


6. % of C -Section performed out of total institution delivery



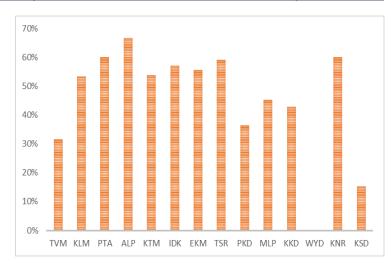
#### 8.MMR -April 2021 -Feb 2022-DHS data

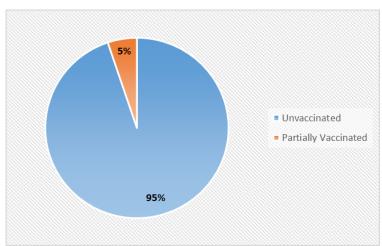


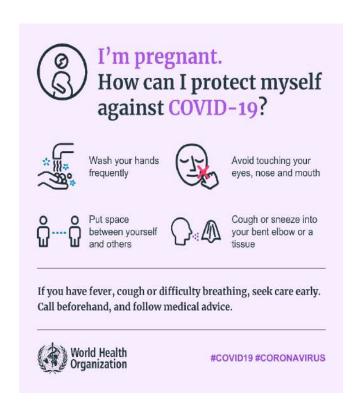


#### 9. Proportion of Maternal death due to COVID - April 21 – Feb 22

## 10. Vaccination Status: Maternal death - COVID - Apr 21 – Feb 22









## Fact Sheet - RBSK & Child Health - March 2022

### **Program Goals and Objective:**

Reduction of under five Mortality and Infant Mortality as per the State Goals set under SDG-2030. Improve quality of survival through service process high standardized care path way.

#### **Program achievements:**

#### **Shalabham Screening status**

March 2022	Total Live birth	VBD Screened	VBD positive	PO Screened	PO failed	PE Screened	With PE Finding ( other	OAE screened	Referral	MB Screened	IEM identified
Trivandrum	1651	1727	28	1645	6	1703	100	1642	12	1703	2
Kollam	863	880	12	856	0	856	18	858	18	856	0
Pathanamthitt	392	392	4	391	0	391	0	390	5	390	0
Alappuzha	709	683	14	656	(1)	681	0	652	7	673	0
Kottayam	726	676	13	668	8	668	8	668	10	666	1
Idukki	406	400	34	394	10	393	2	398	21	401	0
Ernakulam	789	789	10	763	3	763	4	709	9	757	3
Thrissur	1100	1081	28	1027	9	1068	10	798	20	1064	2
Palakkad	772	772	20	760	12	752	0	795	21	768	0
Malappuram	1447	1446	17	1336	11	1445	2	1429	19	1360	3
Kozhikkode	1476	1476	10	1496	11	1476	21	1445	19	1523	0
Wayanad	468	463	3	481	8	481	6	534	20	503	0
Kannur	874	872	15	850	110	851	16	851	14	850	0
Kasargod	373	370	6	360	3	356	10	367	2	368	Ü
TOTAL	12046	12027	214	11683	73	11885	197	11536	197	11882	11

# Hridyam Status

<b>Total Cases</b>	Registered	Surgery Done		
331	Mar-22	93	Mar-22	
1193	2022	266	2022	
3191	2021	1380	2021	
2265	2020	878	2020	
3239	2019	941	2019	
2186	2018	625	2018	

#### **RBSK Screening Status**

Mar-22	0 - 6 yrs Males	0 - 6 yrs Females	6 - 18 yrs Males	6 - 18 yrs Females	TOTAL
Trivandrum	2928	2851	2909	2723	11411
Kollam	2427	2408	2238	2188	9261
Pathanamthitta	1430	1371	1066	1105	4972
Alappuzha	1387	1376	1368	1499	5630
Kottayam	1384	1409	2341	2531	7665
ldukki	951	928	1815	1723	5417
Ernakulam	771	723	711	593	2798
Thrissur	249	214	1343	1505	3311
Palakkad	568	543	1002	893	3006
Malappuram	2794	2783	3916	3925	13418
Kozhikode	1805	1753	1905	1867	7330
Wayanad	812	812	443	419	2486
Kannur	801	769	1356	1475	4401
Kasargod	1829	1758	1999	1914	7500
TOTAL	20136	19698	24412	24360	88606

Hemophilia and Haemoglobinopathy patients registered in Ashadhara

DISTRICTS	NO. OF PATIENTS	HAEMOP HILIA	THALASSE MIA	SICKLE CELL ANAEMIA
Trivandrum	160	158	2	0
Kollam	112	112	0	0
Pathanamthitta	44	42	2	0
Alappuzha	115	113	2	0
Kottayam	85	84	1	0
Idukki	52	52	D	0
Ernakulam	249	212	34	3
Thrissur	270	261	9	0
Palakkad	186	175	11	0
Malappuram	321	304	14	3
Kozhikkode	188	158	30	0
Wayanad	76	33	11	32
Kannur	172	159	13	0
Kasaragod	88	63	25	0
Total	2118	1926	154	38

#### Inference:-

- \* 636455 children are screened under Comprehensive Newborn screening program since June 2018 and 12027 babies were screened in March 2022 – RBSK
- \* 88606 children were screened as part of RBSK child health screening activity by designated RBSK nurses across the state.
- \* SRS (Oct 2021) reported Kerala IMR as 6.
- \* Ashadhara details

#### Plan for this quarter:-

- \* Role out of SAANS , strengthening of community level activities via Ashadhara webportal and Shalabham \ webportal.
- \* Strengthen the Comprehensive club foot management by initiating capacity building activities LMIS training & Hands-on training planned for selected MLSP nurses and doctors.







137904 adolescents sensitized via

**3939** Outreach Programmes

**86553** teenagers given Counseling Help

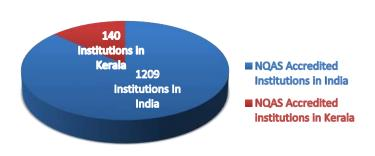
No. Peer Educators selected 4400
No. Peer Educators trained 1562

609 Adol Health & Wellness Days and

**1186** Adol Friendly Club meetings

#### Fact Sheet - Quality Assurance Division NHM - MARCH 2022

#### **NQAS Accreditation Status of Kerala**



\* Accreditation status of other states taken from NHSRC Website

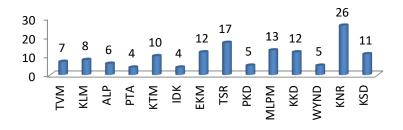


				Physic	al Achiev	ements 20	022-23 <b>–</b> D	istrict wis	e e			
Districts	NQAS District Assess ment conduc ted	NQAS District Assess ment conduc ted March	Institut ion Ready for State Assess ment	Institut ion Ready for State Assess ment March	NQAS State Assess ment conduc ted	NQAS State Assess ment conduc ted March	NQAS Nation al Applica tion given	NQAS Nation al Applica tion given in March	NQAS Nation al Asse ssment conduc ted	NQAS Nation al Asse ssment conduc ted March	NQAS Certified (Newly certified +Recertified)	NQAS Certified March
TVM	8	0	4	0	4	0	3	0	3	0	3	0
KLM	6	1	6	1	5	1	8	5	4	0	4	0
PTA	2	0	2	0	2	0	4	0	4	0	2	2
ALP	3	0	1	0	1	0	1	1	1	0	1	0
KTM	13	2	9	2	7	0	7	2	5	1	4	1
IDK	3	0	3	0	3	0	3	1	2	1	2	0
EKM	8	1	8	1	7	0	14	1	4	2	2	0
TSR	9	0	7	0	7	0	7	2	10	0	8	2
PLKD	3	0	3	0	2	0	1	1	2	0	1	1
MLPM	5	1	5	1	5	1	2	2	1	1	1	1
KKD	7	0	7	0	5	0	10	0	3	2	3	0
WYND	4	0	4	0	4	0	4	0	4	1	3	0
KNR	3	0	3	0	3	0	7	3	5	1	5	2
KSD	10	0	6	0	6	0	10	0	8	0	5	2
Total	84	5	68	5	62	2	81	18	59	9	44	11
	LaQshya Accreditation Status Laqshya State level assessment of W&C Ponnani , Malappuram and DH Mavelikara, Alappuza conducted.											

institution Assessment yet to be scheduled.

#### **NQAS ACCREDITED INSTITUTIONS**

**MBFHI Certification Status** 



### CURRENT ACTIVITIES IN QUALITY ASSURANCE

Total 33 applications submitted for MBFHI certification Out of that State level assessment of

18 institutions are completed, 14 applications not qualified application criteria of MBFHI,1

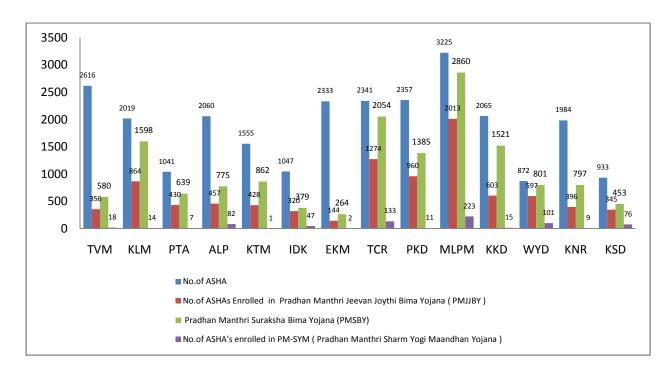
> NQAS surveillance assessments, National assessments and recertification are being undertaken in the district level.

### ASHA & COMMUNITY PROCESS – FACT SHEET – MARCH 2022

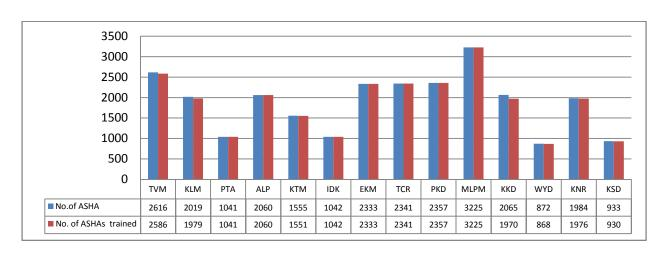
Total No. of ASHA	26448
Rural ASHA	21694
Urban	4205
Tribal	549



#### MAJOR SOCIAL SECURITY SCHEME ENTROLLED BY ASHA WORKERS



## **ASHA Workers Computer Training**





**Nutrition train** Snakebite ma

# STATE TRAINING DIVISION

DEPARTMENT OF HEALTH AND FAMILY WELFARE TRAINING - FACT SHEET - MARCH 2021



## TRAININGS CONDUCTED BY STATE TRAINING DIVISION

TRAINING CATEGORY	TILL NOW TOTAL	SESSIONS IN MARCH
Total trainings	321	5
Direct trainings	24	0
COVID related trainings	155	1
Online trainings – Live interaction	273	5
NQAS related trainings	50	0
Other department trainings	45	0

TRAININGS A	ND REACH IN MA	ARCH
TOPIC	SESSIONS	PARTICIPANTS COVERAGE
ning for field staffs	3	356
nagement	1	632
nonhalitie	- 1	116

12000

Training on management The statewide trainings are coordinated by KISHFW, SHSRC, State training division

heat stroke prevention and



## YOUTUBE CHANNEL KERALA HEALTH ONLINE TRAINING

	PARAMETER	LIFETIME	FEBRUARY	MARCH
► Subscribe	Total videos uploaded	805	30	29
	Subscribers	18469	272	224
Playlist	Playlist created	68	3	2
<b>(3)</b>	Views	525331	12376	9006
wells Tree	Watch time	35508 Hrs	1093 Hrs	726Hrs
itil	Impressions	6701492	264739	180149
Q	Click through rate	3.1%	2.0%	2.3%

#### LEARNING MANAGEMENT SYSTEM NATIONAL HEALTH MISSION, KERALA

Equipped to handhold more than 20000 participants at a time in LMS, Able to conduct live session with 1000 participants at a time, Suitable platform for different forms of

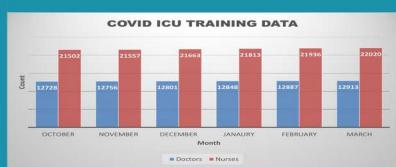
LMS PARAMETER	TILL NOW TOTAL	MARCH
Total enrollments	5509	197
Total courses	31	5
Total number of cohorts	18	18
Total number of certificates issued	3864	988
Adherence to the course	>90%	>90%

Future plan - Updation of courses, More courses(Expected upto 90), Need based trainings, Institutional wise grouping.

#### **CUMULATIVE TRAINING DATA**

	ST	ATE LEVE	L TRAINII	NGS	
TRAINING	NUMBER OF TRAINING	BENEFICIARY	PARTNERS	COUNT	MODE
Online training on Snakebite management	4	Medical officers, Consultants, Specialists	State training division	632	Online through Zoom
Nutrition training for filed staffs	3	Field staffs (HI, JHI, JPHN, PHNs)	State training division, NCD, Nutrition program	356	Online through Zoom
Online training on JE	<b>31</b>	Medical officers, Consultants, Specialists	State training division, State Public health division	116	Online through Zoom
Training on heat stroke management	3	Health care team members	KISHFW	12000	Online through Zoom

## **COVID ICU TRAINING DATA**



MONTH	DOCTORS	NURSES
OCTOBER	12728	21502
NOVEMBER	12756	21557
DECEMBER	12801	21663
JANUARY	12848	21813
FEBRUARY	12887	21936
MARCH	12913	22020

## **ACHIEVEMENTS AND CHALLENGES**

#### **ACHIEVEMENTS**



Organized Need based trainings on snakebite management, heat stroke prevention and management, nutrition training for staffs and JE management in association with state NCD division, KISHFW and Public health division. Planned more trainings for other departments in COVID/omicron prevention LMS enrollments (increased by 1000) and use(daily login more than 200

LMS update - With more courses from different divisions

#### **CHALLENGES**



Yet to recieve lesson plans of few training divisions.

Even after repeated communication no ICU training data from DME side after June 5 and from KSIHFW side after October 20

Need of curriculum planning sittings for program divisions

New play list created – Snakebite management training, HBYC LMS sessions

# TRAINING DIVISION



## LEARNING MANAGEMENT SYSTEM FACT SHEET - MARCH 2022



## SALIENT FEATURES OF LEARNING MANAGEMENT SYSTEM

- Can conduct different format of training programs (Live sessions, self paced Open courses, Self paced restricted training programs.
- The enrolled participants can freely view and participate in courses which all are opened for the respective category.
- Highly interactive platform Can form discussion forums within the course; can interact
  with designated faculty at any time etc.
- Creative assessment methods Can establish more creative assessment methods to the courses or sessions such as quizzes, exams, puzzles, descriptive exams etc.
- . Can integrate with live platform with zoom
- Can conduct live session with 1000 participants at a time.
- Good format for accounting and reporting of participants activities

## LEARNING MANAGEMENT SYSTEM GENERAL DATA

- 31 COURSES UPLOAD (4 COVID SPECIFIC, 17 NQAS RELATED TRAININGS, 1 MLSP, 20 NON COVID)
- 6473 PARTICIPANTS ENROLLED ENROLLMENT IN PROGRESS
- CAPABLE OF CONDUCTION LIVE SESSIONS WITH 1000 PARTICIPANTS AT A TIME
- MORE THAN 90 % ADHERENCE TO THE SESSIONS IN THIS MONTH
- NEW COURSES UPLOAD (MARCH) 5
- OENROLLMENT PROGRESS FEB (5314) TO MARCH (6473) -959
- 2484 COURSE CERTIFICATES ISSUED TILL NOW (988 IN MARCH)



## STATUS OF COURSES IN LMS

SL NO	CATEGORY OF THE COURSE	NUMBER	STATUS REPORT		
1	COVID related course	4	Active		
2	Courses Medical practitioners	5	Active		
3	Courses for Nursing officers	2	Active		
4	Courses for Lab technicians	1	Active		
5	Courses for Public Health staffs	2	Active		
6	NQAS related trainings	17	Active		
7	Courses for supportive staffs	1	Active (Under construction)		
8	Courses Under public health law	2	Active		
9	Courses related with CH Division	3	1 Active 1 Under construction		
10	Need-based trainings	3	Active		
11	Courses for volunteers	1	Decommissioned		
Number of total courses		31	30 ACTIVE, 1 Decommissioned		
	NEW COURSES	IN THE MO	ONTH OF MARCH		
1	Training in Palliative care prog palliative care services	gram and	NQAS Training		
2	Training on Immunization	j.	NQAS Training		

#### **USER LOGIN STAISTICS (PER DAY IN LMS)**

Training on Basics of Public health law

Training on snakebite management

Training on HBYC

Public health law

Child health division

Need-based training

1200 1205 1800 1856 1850 1115 800 615			/	^	V	^	<b>Y</b>	_	1	1	/	\ \	/	\ \	1	^	1	\	\ <u></u>	1	/	7		1	\	V	1	1	
S steements s	a selection.	3 Pelistratury	a defenseda	25 dedustrates	at believes	7 solutions	a perfectors	di Administra	143 defenings	13 feducate	t in deliments	# III bedomini	Cot deliverable	S MODIFIES	100 400 400 400	1.7 hydraestess	10 2451104	Me Pelconen	and Printeriors	RE Separate	22 Schonner	2 3 Administr	21-4 Politarism	20 Administra	EG Intoriety	at a reserved	atta andomete	THE PARTICULAR	and defense of the

## **ENROLLMENT STATUS**

SL PARTICIPANT NO CATEGORY Doctors/Medical		NUMBER OF E	NROLLMENTS	REMARKS	
		FEBRUARY	MARCH		
1	Doctors/Medical practitioners			Increased	
2	Nursing officers	1503	1690	Increased	
3	Pharmacists	232	263	Increased	
4	Lab technicians	292	311	Increased	
5	MLSPs	1655	1794	Increased	
6	Ministerial staffs	48	65	Increased	
7	Public health staffs	309	510	Increased	
8		DVC Staffs	97	98	Increased
9	Optometrician	7	11	Increased	
10	RBSK Nurse	19	25	Increased	
11	Supportive staffs	56	85	Increased	
12		7	11	Increased	
13	Public relation officers	52	55	Increased	
14	Quality assurance officer	12	12	Static	
15	ASHA Workers	6	6	Static	
16	Dietician	2	3	Increased	
17	Physiotherapist	6	6	Static	
18	Radiographer	7	7	Static	
19	Dental hygienist	3	3	Static	
20	Dialysis technician	2	2	Static	
21	Medical record librarian	1	1	Static	
22	Dental surgeon	8	9	Increased	
23	Non-medical supervisor	2	2	Static	
	Total	5514	6473	Newley added	

ENROLLMENT PROGRESS IN FEBRUARY - FEBRUARY - 5514

MARCH - 6473

959 ENROLLMENTS IN FEBRUARY

## CERTIFICATE ISSUED THROGH LMS PLATFORM

SL	COURSE	ISS	IFICATE SUED
NO		TILL FEBRUARY	TILL MARCH
1	Infection prevention and control - COVID 19 context	73	105
2	Short course on COVID 19 management in children	3	3
3	A short course in NPCDCS	171	240
4	A short course in COVID 19 management guidelines - Speciality perspective	0	0
5	Training on national tobacco control Program	149	285
6	E Sureksha, Training for Volunteers	198	198
7	Training on national AIDS control Program	172	244
8	Training on National Tuberculosis Elimination program	166	273
9	Training on IDSP	104	168
10	Training on Kala Azar for Lab technicians	28	32
11	Training MLSP	1249	1249
12	Short course on Vector control measures	44	81
13	Training on NVBDCP	96	143
14	Training on School health program in Kerala	71	117
15	Training on national program for control of Blindness and Visual impairment	35	73
16	Training on National Family Health program and RTI/STI control program.	50	85
17	Training on National Program for health care of elderly	45	79
18	Training on FIMNCI	27	58
19	Training on Mental health programs in Kerala	35	94
20	Training on MLC issues in PHC/FHC and CHCs	24	53
21	Training on NLEP	136	205
22	Training on AMR prevention and awareness	0	2
23	Training on Diabetes mellitus and hypertension management	0	2
24	MBFHI assessor training program	Done by division	Done by division
25	Training in Ashadhara Program	Not started	0
26	Training on COTPA for health care workers	Not started	11
27	Training in Palliative care program and palliative care services	Not started	23
28	Training on Immunization	Not started	36
29	Training on Basics of Public health law	Not started	1
30	Training on HBYC	Not started	2
31	Training on snakebite management	Not started	2
	TOTAL	2876	3864

TOTAL CERTIFICATE ISSUED TILL FEBRUARY - 2876
CERTIFICATES ISSUED TILL MARCH - 3864
MARCH - 988 CERTIFICATES ISSUED





# eSanjeevani - TELECONSULTATION SERVICE, KERALA

## **FACT SHEET - MARCH 2022** NATIONAL HEALTH MISSION, KERALA





Sesonie evaniopo eSanjevani OPD was initially launched amidst the COVID 19 pandemic to enable patient-to-doctor teleconsultation and AB-HWC doctor to doctor consultation enables Hub and Spoke model consultation between doctors in the Main hospital and primary care hospitals.

#### STATUS

\$ 50 B	Total consulation	388546
	<b>Total Consultation Duration</b>	39850 hrs 05
	Avg. Consultation Duration	6 min 09sec
§	Avg.Patient Wait Time	4mins 22 secs
	Doctors Registered	5364

## **CONSULTATION COUNT - DISTRICTS WISE**

DISTRICTS	JANUARY	FEBRUARY	MARCH
ALAPPUZHA	2273	2193	722
ERNAKULAM	6881	5871	1967
ІВИККІ	744	789	265
KANNUR	1888	1528	610
KASARAGOD	400	321	126
KOLLAM	2142	2127	715
KOTTAYAM	2508	2527	695
KOZHIKODE	3610	2797	1312
MALAPPURAM	1635	1516	674
PALAKKAD	2299	1777	863
PATHANAMTHITTA	1242	1404	499
THIRUVANANTHAPURAM	7908	4699	2063
THRISSUR	4508	4317	1547
WAYANAD	551	585	218
TOTAL	38589	32451	12276

#### STATUS OF E SANJEEVANI DOCTOR TO DOCTOR CONSULTATION

## STATUS OF ESANJEEVANI AB-HWC DOCTOR TO DOCTOR CONSULTATION

SL. NO	DISTRICT	CONSULTATION
1	Kozhikode	848
2	Alappuzha	679
3	Kottayam	544
4	Kollam	476
5	Pathanamthitta	338
6	Thiruvananthapuram	310
7	Wayanad	246
8	Ernakulam	159
9	Malappuram	108
10	Palakkad	41
11	Thrissur	37
12	Kasaragod	18
13	Kannur	7
14	Idukki	0

## **DOCTORS ENROLLED IN LAST THREE MONTHS**

DOCTORS ENROLLED								
DECEMBER JANUARY FEBRUARY MARCH								
101	249	160	81					

#### **MOST & LEAST UTILIZING**

	NOVEMBER	DECEMBER	JANUARY
MOST PROMOTING DISTRICTS	Trivandrum, Ernakulam, Thrissur	Trivandrum, Ernakulam, Thrissur	Trivandrum, Ernakulam, Thrissur, Kozhikode
LEAST PROMOTING DISTRICTS	Kasaragod, Wayanad, Idukki	Kasaragod, Wayanad, Idukki	Kasaragod, Wayanad, Idukki

## **CONSULTATION COUNT OF LAST MONTHS OPD WISE COUNT**

#### **CONSULTATION COUNT OF LAST THREE MONTHS**

SL. NO.	E-SANJEEVANI OPD	JANUARY	FEBRUARY	MARCH	PERCENTAGE OF INCREASE/DECREASE
1	General OP	13686	10578	5296	-49.93%
2	COVID OP	17361	11402	1298	-88.61%

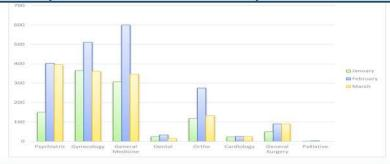
#### **CONSULTATION COUNT OF SPECIALITY OP - LAST THREE MONTHS**

OPDS	DECEMBER	JANUARY	FEBRUARY	MARCH	PERCENTAGE CHANGE
PEDIATRICS	1231	2849	2255	1176	-21.64%
PSYCHIATRIC	167	150	402	396	-1.49%
GYNECOLOGY	103	365	511	361	-29.35
GENERAL MEDICINE	26	307	600	347	-42.16
DENTAL	13	24	33	15	-54.54
ORTHO	11	118	275	132	-52%
CARDIOLOGY	4	23	25	25	-72%
GENERAL SURGERY	2	49	90	90	-22.22%
PALLIATIVE	0	11	2	0	0%
TOTAL	1557	3886	4193	2542	

ECRP-II AB-HWC DOCTOR TO DOCTOR CONSULTATION STATUS

# **ECRP-II AB-HWC DOCTOR TO DOCTOR CONSULTATION**

	SIAIUS		
1	Procurement completed Districts	14	
2	Training completed districts	13	
3	Consultation started districts	13	
4	Districts where specialist doctors are appointed	12	
5	Districts where the registration list was sent	14	•



#### **ACHIEVEMENTS & CHALLENGES**



Constitute NUB from 15 November 2021 and completed 3 consultations.

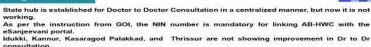
Kozhikode district alone completed over 848 consultations through eSanjeevani Doctor to Doctor Consultation Kottayam district has recorded an increase of 47.33 percent during the last month in doctor to doctor consultation. ltation. ed training for all Kudumbashree units, a pilot in Thiruvananthapuram

Our Outbound call survey releases

More than 92% of patients didn't visit the hospital for the same health issue after the eSanjeevani consultati

95% of patients are satisfied with the service received from eSanjeevani

#### Challenges



The general public complains about the lack of a follow-up call option.

20% of patients are complaining about the technical glitches that occurred during the call.

# THE ALTHURY OF THE PROPERTY OF

## **Infrastructure**



#### Overview

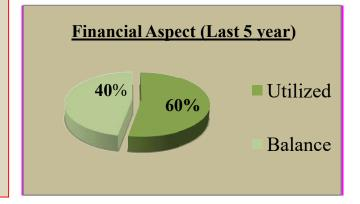
- Responsible for project management of all infrastructure activities funded by NHM.
- Carryout New Construction and Hospital strengthening works sanctioned in each year.
- Patient Friendly Infrastructure Development Initiative through AARDRAM Mission.

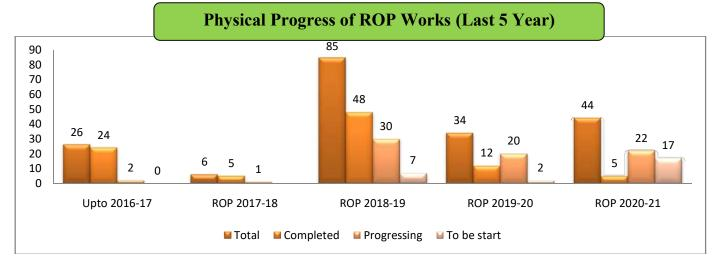
#### **MAJOR ACHIEVEMENTS IN LAST 5 YEARS**

- FACILITY UPGRADATION IN MCH, DH/W&C,TH HOSPITAL
  - **06** MCH / W&C Blocks
  - **06** OP/IP /Labour Blocks
  - 11 Labour room as per LaQshya Standards
  - 18 SNCU, NBSU, HDU.
  - 02 Isolation ward/ Hemophilia Clinic
- NEW CONSTRUCTION
  - **03** CHCs
  - 17 PHCs
  - 06 Sub Centre
  - 04 Regional Vaccine Store
  - 03 Training Institutes, DISHA building
  - 04 Skill Lab/Geriatric ward
- AARDRAM MISSION
  - **08** Medical Colleges
  - 13 District/General Hospitals
  - **02** Taluk Hospitals
  - 521 PHC converted to FHC
- FLOOD: RECONSTRUCTION / RENOVATION
  - **04** District /Taluk Hospital
  - 26 PHCs
  - 42 Sub Centres
  - 05 Training institute, Mental Health Centre

## <u>Infrastructure initiative to overcome COVID</u> pandemic situations

- CFLTC **36** Nos
- MGPS 03 Nos.
- Negative Pressure/ICU 8 Nos
- Lab **04** Nos
- COVID Hospital
   24 Nos
- COVID Vaccine center 8 Nos.
- Central Oxygen System- 22 Nos





## **ACTION PLAN**

## **March 2022**

- 12 Nos Labour room as per LaQshya Standards
- 5 Nos CHC Building
- 9 Nos PHC building.
- 3 Nos Eye OT.
- 5nos HWC Building
- 1 Nos Blood Bank/Burns unit
- •1 Nos RPH Lab.
- 2 Nos CSSD/CLMC
- 2 Nos Training institute.
- 6 Nos OPD

Transformation in GH&TH

- 29 Nos Conversion of CHC to BFHC
- 86 Nos PHC to FHC Transformation
- 98 Nos Strengthening of HWCs

#### September 2022

- 9 Nos Labour room as per LaQshya Standards
- 4 Nos CHC Building.
- 5 Nos PHC Building.
- 3 Nos HWC Building
- 2 Nos Lab building.
- 1Nos Training institute
- 2 Nos MNCU/DEIC
- 1 Nos Modular OT.
- 2 Nos Eye OT
- 2 Nos Dialysis/Burns unit
- 1 Nos Oxygen plant
- **187 Nos** PHC to FHC Transformation
- 150 Nos Strengthening of HWCs

#### December 2022

- 2 Nos MCH Block
- 6 Nos Labour room as per LaQshya Standards
- 4 Nos PHC Building.
- 10 Nos HWC Building
- 1Nos Training institute
- 3 Nos Eye OT
- 6 nos STP
- 1 Nos Hemophilia clinic
- **40 Nos** PHC to FHC Transformation
- 200Nos Strengthening of HWCs

## **NEW APPROVALS**

- ROP 2021-22
  - Administrative sanction for **52 Nos.** by February 2022.
- ECRP II under COVID Package Paediatric ICU/HDU 52 works
  - Completion of works by March 2022

## **Challenges**

- ➤ Hike in Material and Labour cost
- Actual cost exceeds the sanctioned amount due to enforcement of DSR 2018
- > Delay in getting Hindrance free site for construction.
- ➤ Non availability of Competitive Agency/Contractor

## FACT SHEET - IEC/ BCC - March 2022

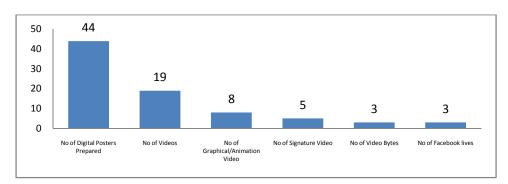
#### **CAMPAIGNS**

- Covid Awareness Activities Messages in digital display boards@ shopping Malls(Lulu,Grand Mall @ Kochi& MoT Trivandrum), Messages in digital display boards@ Railway stations, News Paper Ad
- > FM Campaigns on NTCP, Child Health, KSRTC Bus Branding on Child Health, NVHCP, NTCP, Sexual Minority
- > Campaign through Kite Victors on AH
- > HBYC Book & Card Printing
- > Women's Day Celebration and IDAM campaign Launch
- Wall Paintings on NTCP, Blindness, Climate Change, Sexual Minority
- News Paper Ad on Oral Health, Spinal Muscular Atrophy, Achievements of Health Sector
- Messages in digital display boards@ Railway stations on Child Health, Sexual Minority
- Hoardings installation across keralaon NTCP, NCD
- > Social Media campaignson Covid Awareness, NTCP, NVCHP, IDAM, Blindness
- Signature Video Production on Covid Awareness, Sexual Minority, Child Health, NTCP, Deafness, Blindness

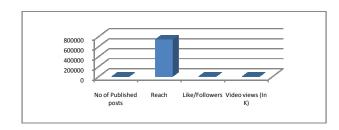
#### **SOCIAL MEDIA**

#### **Content Production**

No of Digital Posters Prepared	No of Vide os	No of Graphical /Animatio n Video	No of Signatu re Video	No of Video Bytes	No of Facebo ok lives
44	19	8	5	3	3

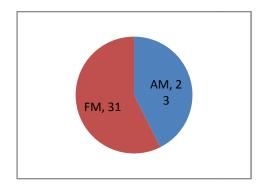


## **Social Media Analytics**



No of Published posts	Reach	Like/Followers	Video views
62	7,37,816	1719	543.219k

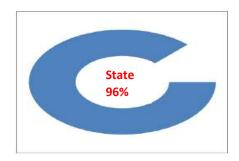
#### Radio Health



No of programs	АМ	FM
54	23	31

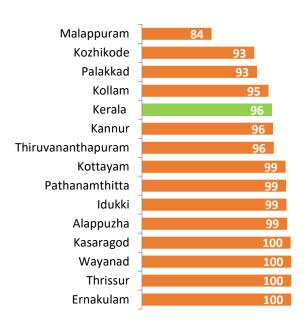
March 2022

## **Daily Reporting Status in HMIS**



In new HMIS, five data items- Hospital OP, Hospital IP, ILI, SARI, Fever greater than 7 days are collected on daily basis.

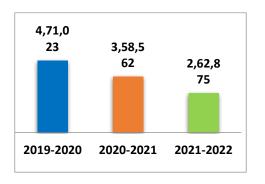
During the month March, around 96% of the institutions in the State reported the daily Hospital data. Ernakulam, Thrissur, Wayanad, & Kasaragod completed 100% of daily hospital data. Among the districts Malappuram (84%) ,Kozhikode (93%) and Palakkad (93%) reported the lowest.



## Monthly Data Reporting Status in RCH

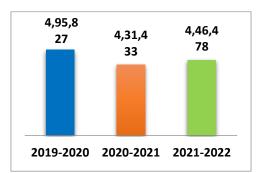
## **Eligible Couples**

Number of Eligible Couples Registered in RCH Portal During April to March

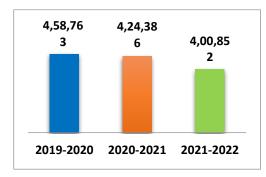


## **Pregnant Women**

Number of Pregnant Women (PW) Number of Child Birth Registered in Registered in RCH Portal During April RCH Portal During April to March to March



## Child Birth





Sharpe decline is seen in the number of EC registered in this period for the three consecutive years



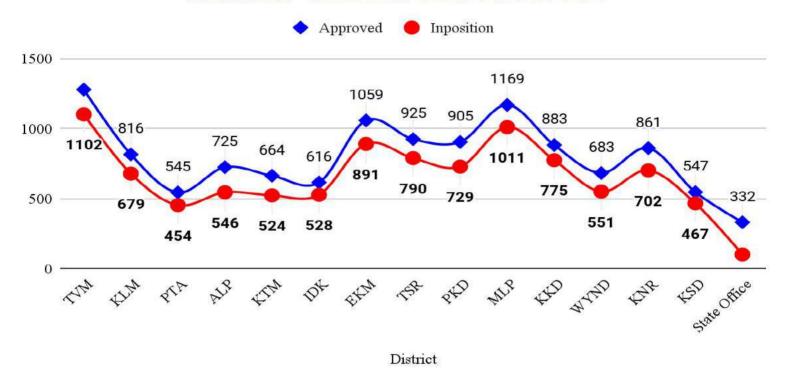
Number of PW registered in RCH portal showed a sharpe dip from 2019 to 2020 and then a slight increase during 2021



Child registration shows a slight decrease in 2020 when compared to 2019 and a sharpe decrease in 2021

# **Human Resource**

## **Human Resource: 2021-22**

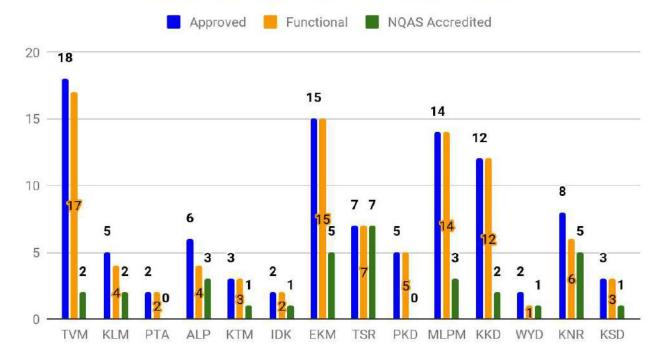


NHM Staff details					
	Administration staff	Service delivery staff	Total		
Total Approved	1144	10865	12009		
In position	1092	8759	9851		
Vacant	52	2106	2158		

District	Functional	Approval 21-22	NQAS Accredited
TVM	17	1	2
KLM	4	1	2
PTA	2	0	0
ALP	4	2	3
KTM	3	0	1
IDK	2	0	1
EKM	15	0	5
TSR	7	0	7
PKD	5	0	0
MLPM	14	1	3
KKD	12	1	3
WYD	1	1	1
KNR	6	2	5
KSO	3	0	1
Total	95	9	34


Activity	Target	Achieved
UHND (4/Month/UPHC)	3348	3561
Special Out reach Camp	93	95

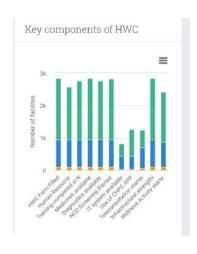
## National Urban Health Mission Kerala



	Health and Wellness - Kerala							
Approved	Approved 2017-18 2018-19 2019-20 2020-21 2021-22 Total Functional							
<b>Sub Centre</b>	0	0	728	875	1510	3113	1542	
FHC	170	504	220	0	0	894	847	
UPHC	0	30	30	33	0	102	94	



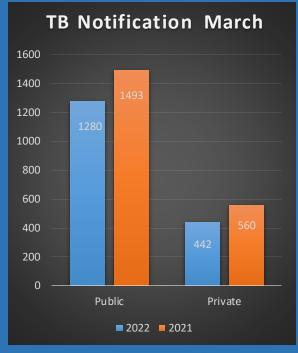




# NTEP KERALA

**FACT SHEET- MARCH 2022** 







Kerala is the only State placed in the Silver category with >40% reduction in TB incidence from the baseline in 2015 of Subnational Certification Efforts towards Elimination of TB.

# SED THE SECOND STORES OF THE S

## WORLD TB DAY 2022



Hon'ble Minister for Health & Family Welfare Smt. Veena George inaugurating the State level WTD function

#### **State TB Survivors forum**



State TB Survivors forum meeting conducted on 16th March 2022 through online. TB Survivors / TB Survivors Forum representatives and Treatment Support Groups representatives participated. More than 100 participant's attended the meeting.



Principal Secretary, Health & Family Welfare Dr. Rajan Khobragade inaugurated the online CME. More than 200 participant's attended. State & National level experts / speakers discussed on various topics.



#### **C-TB validation study**



A multi-centric study by ICMR for C-TB validation was completed in March 2022. As part of the clinical trial 1190 adults were tested by IGRA and 21.85 percent of them had TB Infection. The final report is awaited.



EKM

KTM

TOTAL

431

338

5597

91.71

71.10

94.50

# **IDSP Factsheet MARCH 2022**

31/03/2022

IDSP Lah Network



IDSP Reporting Units							
DISTRICT	Rus in S form	% of Units Reported	Rus in P form	% of Units Reported	Rus in L form	% of Units Reported	
TVM	529	100.00	123	100.00	55	100.00	
PTA	265	99.50	63	99.60	18	100.00	
KSD	250	97.77	55	99.70	17	99.51	
KKD	435	92.78	101	96.70	26	92.95	
PKD	517	100.00	111	99.92	63	100.00	
MPM	589	94.91	131	89.82	62	95.43	
KLM	439	94.57	86	97.87	28	99.70	
TSR	478	91.09	135	97.22	43	91.67	
ALP	378	89.53	90	99.81	34	100.00	
WYD	204	99.96	45	100.00	29	100.00	
IDK	320	100.00	60	100.00	37	100.00	
KNR	426	100.00	127	100.00	25	100.00	

131

88

1346

91.67

49.24

94.17

41

33

511

91.67

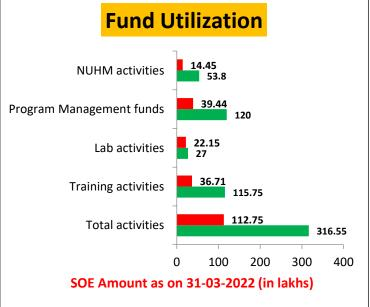
73.23

95.96

ts	IDSF Lab Network					
d d						
	Dist Public Health Labs (8)	Referral Network Lab(9)				
	Kollam	Thiruvananthapuram				
	Pathanamthitta	Kollam				
	Alappuzha	Alappuzha				
	Ernakulam	Kottayam				
	Malappuram	Ernakulam				
	Kozhikode	Trissur				
	Wayanad	Palakkad				
	Kannur	Malappuram				
		Kozhikode				
	Total Outhreaks, 10	) (unto wook 12)				
	Total Outbreaks: 19	(upto week 12)				

Entomological Survey During The Month	No. of surveys done
No of Dengue outbreak Investigations done	1
Dengue related Entomology Surveys	12
No of CG outbreak Investigations done	0
CG related Entomology Surveys	4
Malaria Surveys Done	8
Filaria Night Blood Surveys	2
Kala Azar Related entomology surveys	0
JE Related entomology surveys	2
WNV Related entomology surveys	0
Lyme disease Related entomology surveys	0

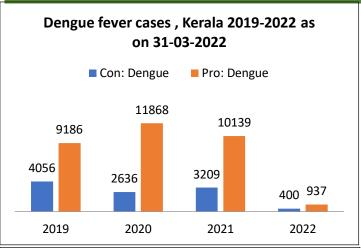


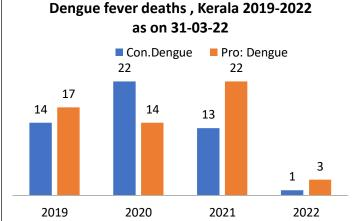


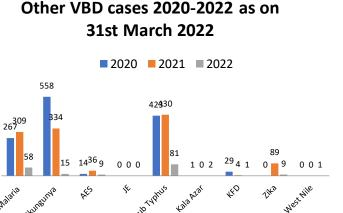
## **CHALLENGES Leptospirosis Deaths are being Reported**

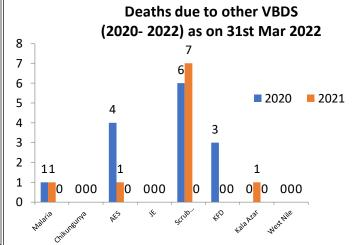
IHIP implementation Status: Started since 2019 March, Training completed. Awaiting Sanction for further action

## **NVBDCP Factsheet MARCH 2022**









2021

Achievement in

Already achieved

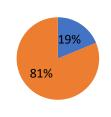
TAS I is planned in PKD & MPM

population

2022

## **NVBDCP Fund Status** as on 31-03-22

ROP- Rs 1404.88L & Expenditure-Rs 263.62 & EXP: 18.76%



## **Elimination of VBDs Targets and achievements** Achievement in

Target

Indicator

block

1	Malaria indigenous cases	Zero in all districts	One indigenous case (KKD)	Zero in all districts
2	Malaria death	Zero death	One death (KLM)	Zero death
3	Malaria- Annual Parasite Incidence(API)			API less than one in all sub centres
4	Malaria-Annual Blood Examination Rate(ABER)	ABER= 10%	only 3.0% (9 month target 7.5%)	Reports awaited

SDG: Tar	SDG: Target year for District wise Elimination of Vector borne						
	disea	ses in Kerala					
Target year	Malaria	L.Filariasis	Kala azar				
2021-22	PTA, KTM, ALP, EKM, IDK		TVM, PTA, ALP, KTM, IDK, PKD, WYD, KSD				

TVM,

KNR

Nil

ALP, KSD

PKD, MPM

TVM, KLM, WYD,

KSD, KNR, KKD

МРМ

2023-24 TSR, PKD

2022-23

2024-25

2025-26 Nil

2026-27 Nil

PTA, IDK, WYD,

EKM, TSR, KKD,

VM, PTA, ALP,
KTM, IDK, PKD,
WYD, KSD
KLM, EKM, KKD
Nil
(NR, TSR, MPM
Nil
Nil

SI.No

	Blood Examination Rate(ABER)		month target 7.5%)	I
SI.No	Indicator	Target	Achievement in 2021	Achievement in 2022

population

population

SI.No	Indicator	Target	2021	2022
5	Lymphatic Filariasis- Microfilaria rate in each site of all endemic districts	Less than 1% in each site	Already achieved	Already achieved
6	Transmission Assessment survey outcome	Completion of TAS I,II & III in 11 endemic districts	PKD & MPM districts qualified for TAS I	TAS I is planned in PKD & MPM
7	L.F-Morbidity Management and Disability Prevention Coverage	100%	9.61%	Reports awaited
8	L.F- Hydrocelectomy	100%	90%	Reports awaited
0	Kala azar : No. of cases per	<1/10000 Block	<1/10000 block	<1/10000 block

# CURRENT LEPROSY STATUS AT A GLANCE 2021-22 APRIL -MARCH

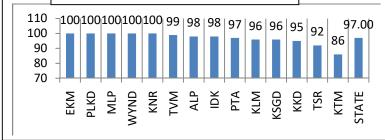
	Р	В		МВ		tal
	Mont hly	Cum ulati ve	Mont hly	Cumulati ve	Monthl Y	Cumul ative
No: of New Case Detected	4	77	29	295 (79%)	33	372
No: of Deformity Gr.II Cases	0	0	1	22 (5.9%)	1	22
N: of Child Cases	1	9	0	7 (2%)	1	16
No. of Female Cases	1	27	4	56 (15%)	5	83
No. of SC Cases	0	9	0	10 (53%)	2	19
No. of ST Cases	0	8	0	20 (71%)	1	28
Cases on Treatment	4	9	404		45	3
Prevalence Rate			0.13			

DISTRICT WISE CHILD		al Child ted Cui	cases mulative	Total Grade II deformity cases Detected Cumulati		
& DEFORMITY CASES	РВ	МВ	TOTAL	PB	МВ	TOTAL
TVM	2	0	2	0	6	6
KLM	0	0	0	0	1	1
PTA	0	0	0	0	0	0
ALP	0	0	0	0	0	0
КТМ	0	1	1	0	0	0
IDK	0	0	0	0	3	3
ЕКМ	2	0	2	0	3	3
TSR	0	2	2	0	1	1
PLKD	0	0	0	0	3	3
MLP	3	2	5	0	0	0
KKD	0	1	1	0	1	1
WYND	1	0	1	0	0	0
KNR	0	0	0	0	3	3
KSGD	1	1	2	0	1	1
TOTAL	9	7	16	0	22	22

#### **DISTRICT WISE NEW CASES 2021-22 APRIL-MARCH**

District		otal New cases Detected  During the month		d Total New cases Detect Cumulative		ected
	РВ	MB	TOTAL	PB	MB	TOTAL
TVM	0	5	5	10	37 (78.7%)	47
KLM	0	1	1	2	7 (77.8%)	9
PTA	0	1	1	0	7 (100%)	7
ALP	0	0	0	2	9 (81.8%)	11
KTM	0	0	0	0	6 (100%)	6
IDK	0	0	0	5	3 (37.5%)	8
EKM	0	4	4	8	20 (71.4%)	28
TSR	0	1	1	7	25 (78.1%)	32
PLKD	1	4	5	22	47 (68%)	69
MLP	2	3	5	7	36 (83.7%)	43
KKD	0	4	4	2	56 (96.6%)	58
WYND	0	0	0	5	4 (44.4%)	9
KNR	1	4	5	4	25 (85.7%)	29
KSGD	0	3	3	3	14 (82.4%)	17
TOTAL	4	30	34	77	296 (79.3%)	373

## ACD&RS % of Screened population April – March 2021-2022



NEW CASES DETECTED IN ACD&RS (APRIL-MARCH 2022)				
PLKD	60			
MLP	19			
TVM	18			
KNR	18			
TSR	17			
KSGD	16			
KKD	14			
ALP	8			
KLM	6			
WYND	5			
PTA	5			
EKM	5			
IDK	4			
KTM	3			
STATE	198			

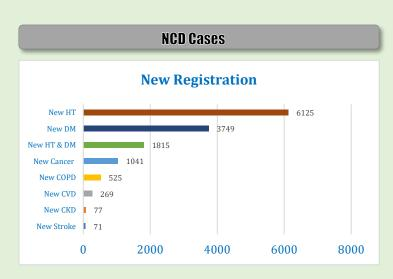
NCD Clinics 6535

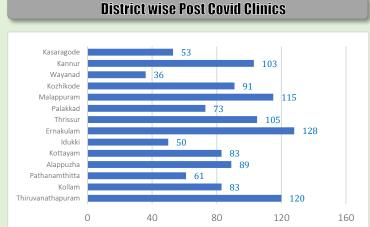
New Screened **280353** 

**New cases 13672** 


Follow up 319843

Post Covid Clinics 1190





## **India Hypertension Management Initiative (IHCI)**



High & Low performing districts						
Best performance	Lowest					
District: Kannur (Control rate: 46%, missed visits: 18%)	<b>District: Wayanad</b> (Control rate: 26%, missed visits: 51%)					



#### **IHCI District Wise Performance**

District	Total	Proportion of estimated	HTN treatment outcomes of patients registered in Q4 2020				
District	Registrations	hypertensives registered	BP control (%)	BP control (%) BP uncontrol (%) M			
Trivandrum	1,35,926	24.06%	32%	38%	30%		
Thrissur	1,18,411	24.94%	28.4%	39.4%	32.2%		
Kannur	90,152	29.43%	47%	37%	16%		
Wayanad	29,359	22.31%	26.47%	22.35%	51.18%		
Kollam	9877	3.12%					
Allepey	17927	5.94%					
Ernakulam	7,408	1.20%					
Kozhikode	1482	0.38%					
Kasargod	3770	1.06%					
Total	4,14,312	11.98%	T Comment				

# MENTAL HEALTH PROGRAMME FACT SHEET - MARCH 2022

DMHP CLINICS
NEW CASES
1397

Helpline Calls
492

ASWASAM CASES
SCREENED POSITIVE
803

TOTAL PSS CALLS
43,308

'Ottaykkalla Oppamundu'- Marc	h 2022				
No: of Health Personnel	575				
No: of Calls given to persons in quarantine /isolation	29,999				
No: of calls given to School children	12,817				
No: of calls received in Helpline Numbers 492					
Total Calls	43,308				

ASWASAM Till Date Screened: 65,146

Positives: 12,090

Targeted Interventions

Sampoorna Manasikaarogyam

FHC: 441

New Cases: 19,769

Total cases 27,628

No: of Clinics290

New Cases:

1397

Follow Up:
16,347

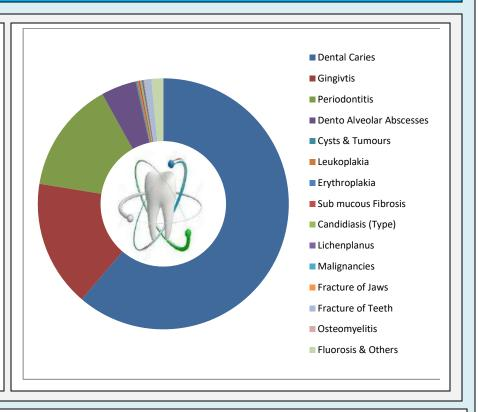
Primary Care:
9874

Total:
27,618

- 29,999 persons in quarantine/isolation were given Psycho Social Support /Counselling calls during the month.
- 112 counselling were given for those with psychological issues.
- Psycho Social
  Support calls were given to 12,817
  school children, with 1969 of them given counselling.

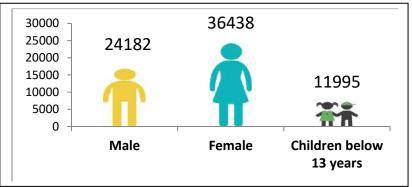
## Fact Sheet of National Oral Health Programme (NOHP) FEB 2022

#### **COMMON DENTAL FINDINGS-Dental Caries** 32835 **Gingivtis** 10039 **Periodontitis** 7925 **Dento Alveolar Abscesses** 3019 **Cysts & Tumours** 95 Leukoplakia 113 **Erythroplakia** 22 **Sub mucous Fibrosis** 89 Candidiasis (Type) 170 Lichenplanus 138 Malignancies 43 **Fracture of Jaws** 67 **Fracture of Teeth** 567 Osteomyelitis 4 **Fluorosis & Others** 864 **Denture Fibroma** 12 Mucocele 23



72615

Total no. of patients treated during FEB-2022





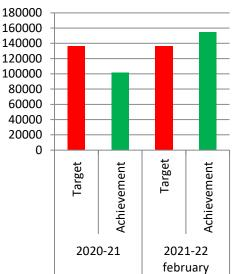
TREATMENT PROCEDURES (ORAL SURGERY)	10256
CONSERVATIVE PROCEDURES	8376
PERIODONTIC PROCEDURES	970
PROSTHODONTIC PROCEDURES	363
ORTHODONTIC PROCEDURES	157
PAEDODONTIC PROCEDURES	4912
RADIOLOGY	2480
OUT REACH ACTIVITIES	44

# **National Programme for Control of Blindness and Visual Impairment**

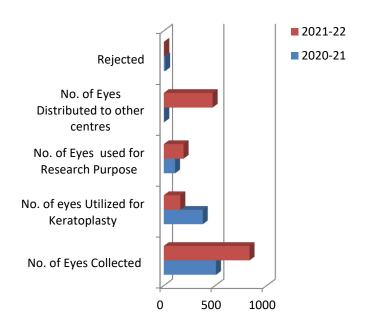
## **Cataract Surgeries 2021-22**

Cataract Surgeries District Level						
	202	0-21	2021-22			
Year			(upto Febr	uary 2022)		
Name of District	Target	Achievement	Target	Achievement		
Thiruvananthapuram	13500	4619	13500	15692		
Kollam	10700	4642	10700	8939		
Pathanamthitta	4900	6242	4900	8860		
Alappuzha	8700	7680	8700	8787		
Kottayam	8000	9154	8000	12840		
Idukki	4500	693	4500	2170		
Ernakulam	13520	13307	13520	21487		
Thrissur	12700	10352	12700	6016		
Palakkad	11400	6741	11400	9651		
Malappuram	16700	10992	16700	17010		
Kozhikkode	12600	8606	12600	14679		
Wayanad	3300	1739	3300	2519		
Kannur	10300	13553	10300	21154		
Kasargod	5300	3392	5300	4654		
Total	136120	101712	136120	154458		

## State Level 180000 160000



% of Achivement 2020-21 74.72 % of Achivement 2021-22 upto Feb 113.48



Other Eye Diseases	2020-21	2021-22
Glaucoma	3601	5884
Diabetic Retinopathy	5467	12005
Childhood Blindness	0	0
Squint	41	75
Low	81	32
ROP	140	86

#### Year 2020-21 2021-22 No. of Eyes Collected 509 835 No. of eyes Utilized for Keratoplasty 380 161 No. of Eyes used for Research Purpose 110 193 No. of Eyes Distributed to other centres 476 14 Rejected

Supply of Spectacles	
School Children	2387
Old age Person	18639

#### **ROP 2021-22:**

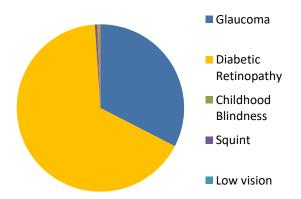
Total amount approved including routine activities:

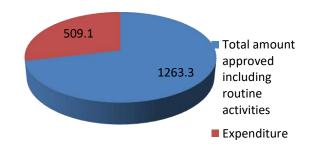
Rs: 1263.30 Lakhs

**Eye Bank Performance** 

Expenditure upto 28.02.2022 Rs 509.10 Lakhs

## Other Eye Diseases 2021-22





# **NATIONAL PROGRAMME FOR PREVENTION AN** CONTROL OF DEAFNESS - NPPCD

## **FACT SHEET**

#### **Basic Information**

Year of Implementation: 2015, District Nodal Centers – 14 (1 per Dist), Extension Centers – 53 Institutions Phase 1 - 28 Institutions, Phase 2 - 19 Institutions, Phase 3 - 6 Institutions (GH-14, DH-15, TH/THQH-38)

#### **Equipment Details**

#### Supply in progress

- 1. BERA Room (9) and Speech Therapy Room(4) -**DNCs**
- 2. Sound Treated Cubicle (28) Phase-1
- 3. Tympanometer (28) Phase-1
- 4. Tympanometer (19) Phase-2

#### **Administrative Sanction given**

- 1. ENT Operating Microscope (3) Phase 3
- 2. Micro drills with Burr Heads (10) Phase 3
- 3. Micro Ear Surgery Instruments(10) Phase 3
- 4. Sound treated Cubicle (19) Phase 2

## ROP Approval - Rs 384.58 Lakhs

Ear Care Screening Camps @ selected H&WCs

- Rs 10.08 Lakhs

SERVE HEAR

Procurement of Equipments – Rs 269.50 Lakhs

IEC/BCC – Rs 48 lakhs (Rs 28 L for Dist)

Recruitment of Audiologists - Rs 57 lakhs

#### **Achievement**

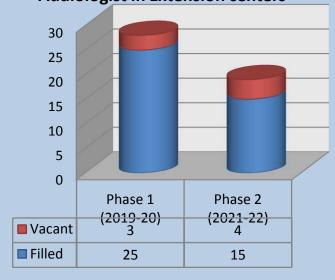
NPPCD Kerala is a member of the WHOs World Hearing Forum for the period of 2021-2023

## **Expenditure**

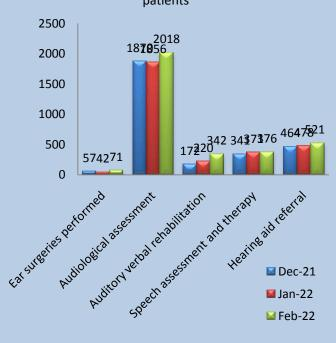




#### **Audiologist in Extension centers**







■ Dec-21

■Jan-22

₩ Feb-22

## **Constraints**

- 1. BERA room for District Centres work interrupted due to cost escalation from Rs 3L to Rs 4.13L. (Additional funds of Rs 21 Lakhs is required)
- 2. Posting of Staff Nurse sedation issues during BERA test in infants.
- 3. HR Vacancies Audiometric Assistant (2 Nos) and Instructor for Young Hearing Impaired (1 No) in the districts from last year yet to be filled.

#### **NATIONAL VIRAL HEPATITIS CONTROL PROGRAM** ദേശീയ വൈറൽ ഹെപ്പറ്റ്റ്റ്റിസ് നിയന്ത്രണ പരിപാടി



# **FACT SHEET**

	April 202	1 to Decem	her 2021	J.	anuary-20	122
Sl.No	Screened	Positive	Added to Treatment	Screened	Positive	Added to Treatment
TVM	17677	210	385	1774	33	29
KLM	26708	136	2	5004	25	0
PTA	5064	89	31	571	16	2
ALP	18894	164	26	1726	17	2
KTM	13945	114	59	1325	11	3
IDK	4823	25	0	412	2	0
EKM	13089	69	2	2463	10	1
TSR	23127	106	27	2134	7	7
PKD	9223	54	12	534	6	0
MLP	14101	36	5	2135	15	1
WYD	4307	43	0	215	1	0
KKD	12383	137	14	788	15	1
KNR	24592	61	19	2518	2	1
KSD	5443	14	4	719	1	0
Total	193376	1258	586	22318	161	47

HepatitisB Month wise report of Screened, Positive & Added to Treatment

Hepatitis C Month wise report of Screened, Positive & Added to Treatment

	April 2021	to Decei	mber 2021	J	anuary 2	2022
Sl.No	Screened	Positive	Added to Treatment	Screened	Positive	Added to Treatment
TVM	16069	81	85	1727	8	6
KLM	18248	25	0	4162	6	0
PTA	2336	2	2	417	0	0
ALP	18832	125	45	1728	9	7
KTM	14756	42	9	1307	9	6
IDK	2105	2	0	229	0	0
EKM	11824	49	4	2397	16	8
TSR	17073	29	21	2147	1	2
PKD	8155	9	1	527	3	0
MLP	13754	9	5	2124	14	0
WYD	3840	8	0	194	0	0
KKD	7838	50	22	775	9	5
KNR	23801	29	10	2355	3	1
KSD	4228	3	2	657	0	0
Total	162859	463	206	20746	78	35

	NVHCP Treatment Centres Functioning Status						
Sl No	District	Name of Treatment Centre	Functioning / Not Functioning	Remarks			
1	Thiruvananthapuram	Govt. Medical College Trivandrum	Functioning				
1	Thiruvananthapuram	General Hospital Trivandrum	Functioning				
2	Kollam	District Hospital Kollam	Functioning				
3	Kollam	Govt. Medical College Kollam	Functioning				
4	Pathanamthitta	General Hospital Adoor	Functioning				
5	Alappuzha	General Hospital Alappuzha	Functioning				
6	Alappuzha	Govt. Medical College Alappuzha	Functioning				
7	Kottayam	General Hospital Kottayam	Functioning				
8	Kottayam	Govt. Medical College Kottayam	Functioning				
9	Idukki	District Hospital Thodupuzha	Functioning				
10	Idukki	Govt. Medical College Idukki	Not Functioning				
11	Ernakulam	General Hospital Muvattupuzha	Functioning				
12	Ernakulam	GH Ernakulam	Functioning				
13	Ernakulam	Govt. Medical College Ernakulam	Functioning				
14	Thrissur	General Hospital Thrissur	Functioning				
15	Thrissur	Govt. Medical College, Thrissur	Functioning				
16	Palakkad	District Hospital, Palakkad	Functioning				
17	Palakkad	Govt. Medical College, Palakkad	Not Functioning				
18	Malappuram	District Hospital, Perinthalmanna	Functioning				
19	Malappuram	DH Tirur, Malappuram	Functioning				
20	Malappuram	Govt. Medical College, Malappuram	Functioning				
21	Wayanad	General Hospital, Kalpetta	Functioning				
22	Kozhikode	General Hospital, Kozhikode	Functioning				
23	Kozhikode	Govt. Medical College, Kozhikode	Functioning				
24	Kannur	District Hospital, Kannur	Functioning				
25	Kannur	Government Medical College, Kannur	Functioning				
26	Kasargode	General Hospital Kasargode	Functioning				
Tota	Number of Treatment Centres		27				
Tota	Number of Treatment CentresFunction		25				
Tota	Number of Treatment Centres Starte		25				
Tota	Number of Treatment Centres Not Fu	unctioning		2			
Tota	Number of Treatment Centres Functi	oning but no Treatment Started		0			



# **National Rabies Control Programme (NRCP)**

# **FACT SHEET**

511 Health institutions having the facility to give Anti Rabies Vaccine &41 Health institutions having the facility to give Anti Rabies Serum.

# **Monthly Animal Bite Report for 2021-22.**

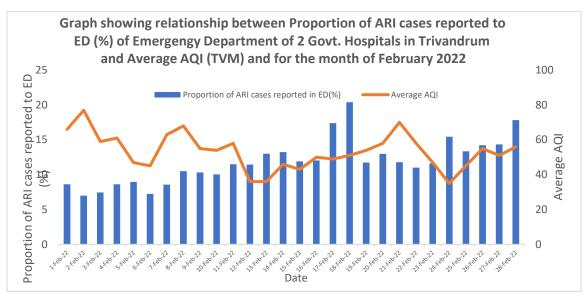
Sl. No.	Districts	<b>April 2021</b> 1	to January 2021	February-2022		
		Dog Bite Cases	Cat Bite Cases	Dog Bite Cases	Cat Bite Cases	
1	Thiruvananthapuram	26553	23285	3120	2636	
2	Kollam	19815	20332	2350	2347	
3	Pathanamthitta	9641	8060	1160	844	
4	Alappuzha	13980	15426	1697	1733	
5	Kottayam	10034	13213	841	1544	
6	Idukki	6476	3136	816	278	
7	Ernakulam	19389	26927	2264	2758	
8	Thrissur	11832	17007	1525	2257	
9	Palakkad	22917	21581	2853	2420	
10	Malappuram	7282	37848	725	4732	
11	Kozhikkode	10928	28128	1111	3182	
12	Wayanad	6025	7754	695	678	
13	Kannur	14513	29191	1582	3287	
14	Kasargode	7634	9786	962	1085	
	Total	187019	261674	21701	29781	

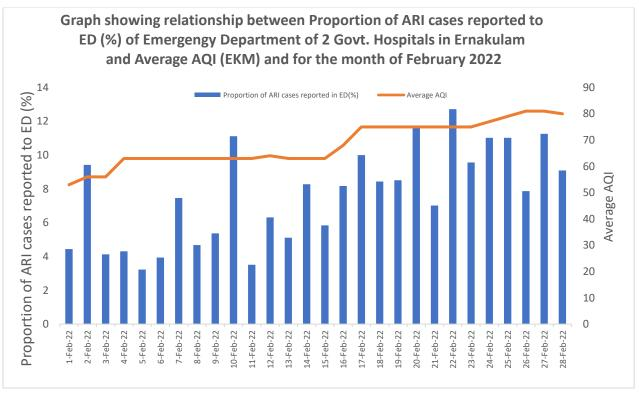
## **LEPTOSPIROSIS FACT SHEET**

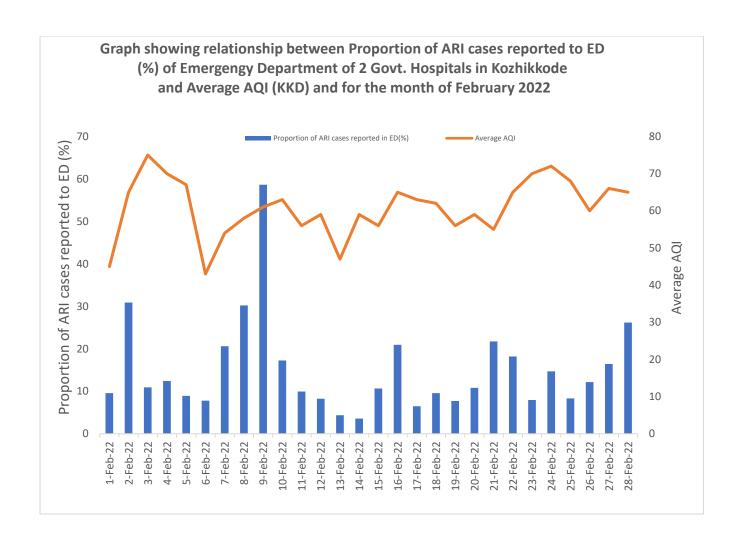
	LEPTO					
District	Su	ıs	Con			
	С	D	С	D		
TVM	85	8	39	2		
KLM	9	4	7	0		
PTA	19	1	59	2		
IDK	9	1	1	0		
KTM	28	3	24	1		
ALP	60	6	55	4		
EKM	94	8	51	0		
TSR	32	0	10	0		
PKD	27	3	13	2		
MLP	12	0	26	0		
KKD	45	5	15	0		
WYD	54	1	20	0		
KNR	16	0	3	0		
KSD	4	0	26	0		
Kerala	494	40	349	11		

## FACT SHEET March 2022

#### **ARI SURVEILLANCE**



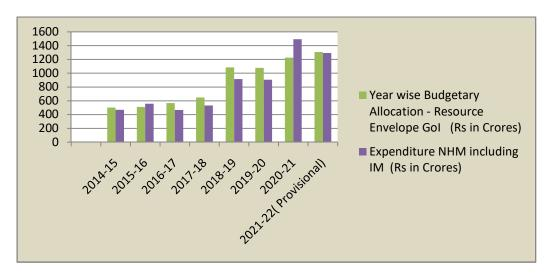




## NHM-FINANCIAL STATUS

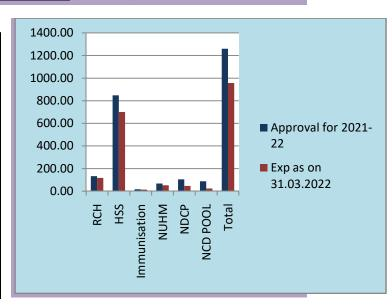
Year	Year wise Bud Allocation - Resource Gol (Rs in Crore		Envelope	Expenditure NHM including IM (Rs in Crores)	% Expenditure Against RE - NHM
	NHM	IM	Total	(NS III CIOIES)	
2014-15	417.75	83.37	501.12	469.19	93.63
2015-16	427.65	83.37	511.02	556.22	108.85
2016-17	484.36	83.37	567.73	466.88	82.24
2017-18	564.38	83.37	647.75	531.86	82.11
2018-19	780.65	302.66	1083.31	914.2	84.39
2019-20	773.82	302.66	1076.48	906.24	84.19
2020-21	844.9	381.42	1226.32	1494.1	121.84
2021-22					
(Provisional)	926.38	381.42	1307.8	1337.74	102.29

## **Approvals in ROP & Expenditure**



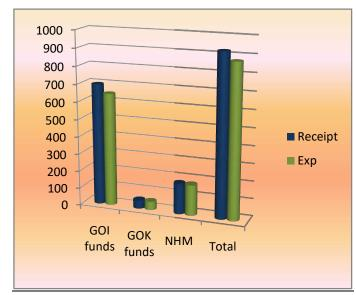
## NHM Fund Utilisation 2021-22(Rs in crores)

NHM 2021-22 (Rs in crores)						
Activity head	Approval	Exp as on 31.03.2022	%			
RCH	132.71	118.16	89			
HSS	847.62	700.98	83			
Immunisation	17.68	13.69	77			
NUHM	68.52	51.81	76			
NDCP	105.21	47.10	45			
NCD POOL	88.30	24.59	28			
Total	1260.05	956.33	76			



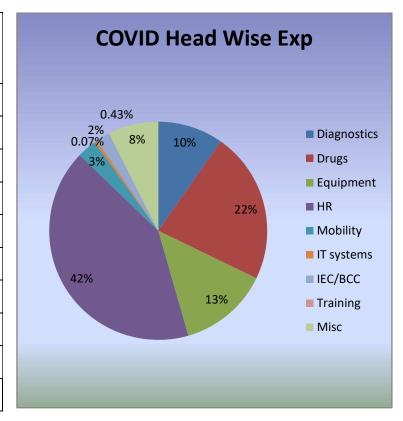
## **COVID Package funds – ECRP-Phase I** (Rs in crores)

				Total	Expen
	Receipt	Rec	eipt	Receipt	diture
Year	GOI	G	ЭК		
2019-20	74.21	49	.47	123.68	123.68
		(10	00%	573.96	573.96
2020-21	573.96	CS	SS)	3/3.90	373.96
Uncommitted					
NHM funds				176.03	174.00
taken for				1/6.03	174.96
COVID					
	48.82				
	(received	b			
	on		100	48.82	0
	28.03.20	02 %			
2021-22	2)	(	CSS)		
	COC 00	4	19.4	022.40	872.60
Total	696.99		7	922.49	(95%)



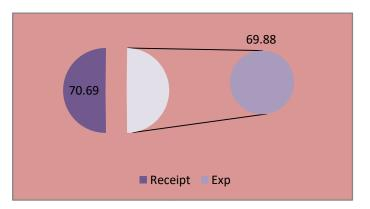
## **COVID Head wise Expenditure**

		Total	% on
		Expenditure	total
FMR		(Rs. In	EXP
code	Activity Head	lakhs)	
	-		10
B.31.1	Diagnostics	8500.07	
	Drugs and		22
B.31.2	supplies	19562.05	
		11505 10	13
B.31.3	Equipment	11695.49	
		26224.02	42
B.31.4	Temporary HR	36321.93	
		2522.26	3
B.31.5	Mobility Support	2523.26	
		277 72	0.43
B.31.6	IT systems.	377.73	
	150/200	1720.95	2
B.31.7	IEC/BCC	1720.95	
		50.24	0.07
B.31.8	Training	58.24	
			8
B.31.9	Misc	6500.38	
			100
	Total	87260.1	



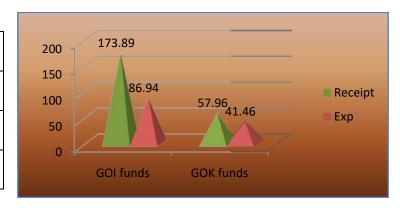
## **COVID SDRF** Funds (Rs in crores)

COVID SDRF Funds (Rs in crores)					
Year	Receipt	Expenditure			
2020-21	50.69	50.69			
2021-22	20	19.19			
Total	70.69	69.88 (99%)			



## **COVID-ECRP II** (Rs in crores)

2021-22	Receipt	Ехр	
GOI funds	173.89	86.94	
GOK funds	57.96	41.46	
Total	231.85	128.4	



## Approval and Expenditure under ECRP II (Rs in lakhs)

FM R	Activity / Item of expenditure	Approval	Expendit ure	%
	Grand Total	28982.00	12839.50	44
S.1	COVID Essential Diagnostics and Drugs	7803.38	1531.55	20
S.2	Ramping up Health Infrastructure with focus on Paediatric care units	13314.65	5427.19	41
S.3	Enhancement of Human Resources for Health	5403.44	5636.14	10 4
S.4	IT Interventions - Hospital Management Information System and Tele- Consultations	2315.01	226.64	10
S.8	Capacity Building and Training for ECRP II components	145.52	17.98	12

